

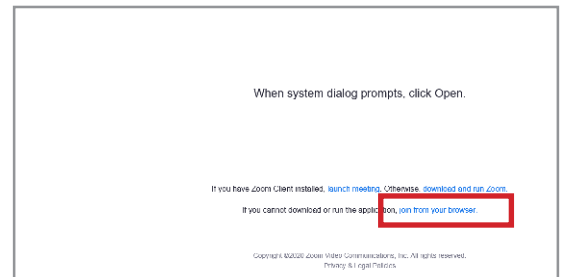
Visit our website for more QRGs with topics such as: Create a Meeting, Attend a Meeting-with account, Login Options, and Virtual Visits for Providers and Patients.

<https://mbtelehealth.ca/training/>

! Google Chrome is the preferred browser when connecting from your computer.

1 Open the calendar invite that you received and click on the **Join Zoom Meeting** link.

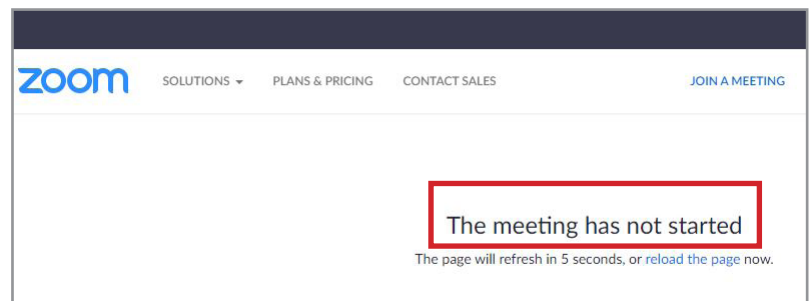
2 Click **Join from your browser**.



3 Enter your first and last name and the Captcha code and then click **Join**.

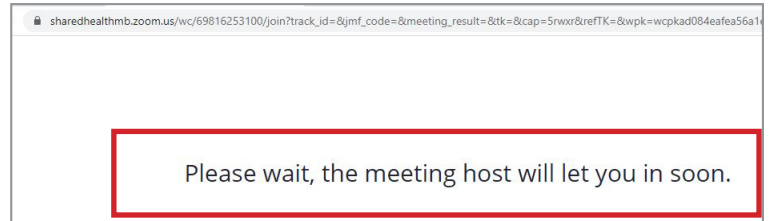


4 If you join before the host, you will see this screen until they join.



BE PRIVACY-WISE Always use Zoom for Healthcare in an appropriate and confidential location.

- 5 Once the host joins, you will see this screen and the meeting will start shortly.



- 6 You will see the host full screen, or the participants in a grid if there are multiple participants.



- 7 Click **Leave**, and then **Leave Meeting** (the host may have already ended the meeting for all participants).